

Working with materials from Community Voices & Character Education






Steps to Take

- 1. Create Design Team
- 2. Needs Assessment
- 3. Create a vision
- 4. Integrate Findings
- 5. Plan Curriculum
- 6. Design Lessons
- 7. Implement Plan
- 8. Review Success

Getting Started






Create Local Design Team

- Include all levels of staff
- Include community members
- Include parents
- Include students



Getting Started Step One




Take Needs Assessment

- Student perceptions of needs
- Community perceptions of needs
- Climate of classroom & school



Getting Started Step Two



Create a Team Vision

- What is the end result we want?
- What is current reality—now?
- What steps do we need to take to get to our desired end result?
- How will know our actions are working?
- What are we learning?

Would another approach

work better?

How do we know we are on track' **Getting Started Step Three**



Local Team Integrates Findings (your vision and needs assessments)

- Prioritize needs
- Decide on which skills to emphasize
- Create long-term plan



Getting Started Step Four



Plan Curriculum


- Implement in every discipline
- Integrate across academic disciplines
- Implement in every aspect of schooling
- Create an action plan for year

Getting Started Step Five



Design Lessons

- Use CVCE teacher guidebooks for ideas
 - Activities, Assessments, Climate
- Integrate lesson activities with the ways the community expresses its values
- Select student progress measures



Getting Started Step Six




Implement

- Keep track of lesson success
- Have students monitor own success
- Make changes to plans as needed



Getting Started Step Seven




Review Success

- Survey opinions of all stakeholders
- Assess overall student progress



Getting Started Step Eight



Review of Steps

- 1. Create Design Team
- 2. Needs Assessment
- 3. Create a vision
- 4. Integrate Findings
- 5. Plan Curriculum
- 6. Design Lessons
- 7. Implement Plan
- 8. Review Success







Time to Get Started!

- Stay in touch with your CVCE contact
- Stay in touch with other implementors
 - Use the website http://cfl.state.mn.us/charactered/



Constructing
Ethical Expertise
Approach